

Scan with your Phone to view more detail

XR 380 Beam is an energy saving and environmentally friendly Beam fixture with low power consumption, high luminous efficacy. It has a solid beam with sharp edge, long projecting distance and luminance up to 480,000 lux at distance of 10 meters. It's compact and with low weight and has fast head movements. Its light source has long life, low power consumption, high luminous efficacy and other advantages.

## Beam, 3 Prisms



## Fixed gobos
















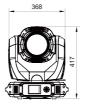


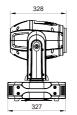












18Kg 🚡 Size(mm)

## Specifications

- Input Voltages 100-240V AC, 50/60Hz
- Power Consumption 500W@220V, 550W@100V
- Light Source
  PHILIPS MSD Platinum flex 300S(7800K, 6000hrs)
- Colors

1 Color wheel: 13 diachronic color filters plus white Variable speed and bi-directional rainbow effect linear color changing is available

Gobos

1 Fixed gobo wheel: 16 interchangeable gobos+ white Shaking and bi-directional wheel scrolling at variable speeds 1 Rotating gobo wheel: 12 gobos+ Open Shaking and bi-directional wheel scrolling at variable speeds

Prism/Effect wheel

3Prisms: standard : individual 8-facet prism; 16-facet prism+ linear prism+ Frost + Open (bi-directional rotation) (Optional 3-16 facet prism or gradient prism

- Focus 0-100% linearly adjustable by DMX
- Strobe
  Double shutter blades, 0.3~20 F.P.S
- Head Movement
  Pan 540°, Tilt 270° with auto position correction
- Beam angle 0°~2.3°, Linear zoom
- Control DMX512 and 5 pin interfaces

17channels in short mode, 19channels in standard mode 21 channels in extended mode
Adjustable mode

- Other Functions
   Adjustable Pan & Tilt speed
   Fixture and lamp usage time display
   Modular construction for easy maintenance
   DMX512 wireless receiver
   DMX512 wireless transmitter (optional)
- Housing Composite plastic, IP20
- Weight 18kg
- Packaging
  Standard: carton 575x455x505(mm)
  Optional: flight case 770x510x720(mm), 2 in 1



